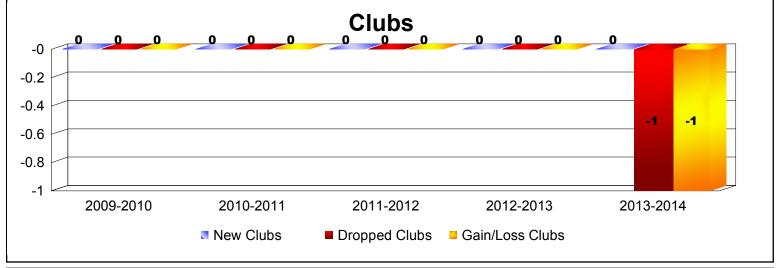
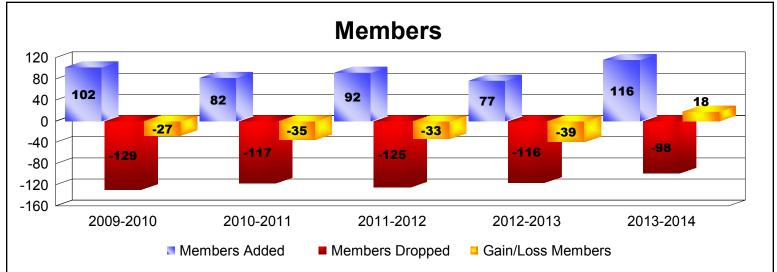
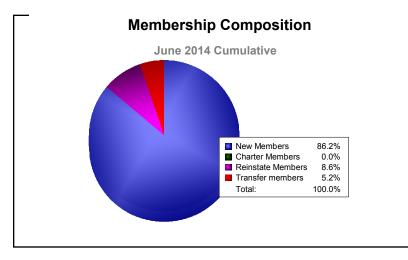
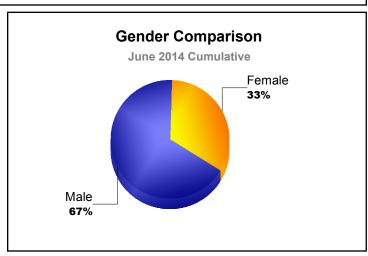
| Year | New Clubs | Dropped Clubs | Gain/ Loss Clubs | New Members | Charter Members | Reinstate Members | Transfer Members | Total Member Added | Total Members Dropped | Gain/ Loss Members |
|-----------|--------------|------------------|------------------------|----------------|--------------------|----------------------|---------------------|--------------------------|-----------------------------|--------------------------|
| 2009-2010 | 0 | 0 | 0 | 84 | 0 | 8 | 10 | 102 | -129 | -27 |
| 2010-2011 | 0 | 0 | 0 | 70 | 0 | 5 | 7 | 82 | -117 | -35 |
| 2011-2012 | 0 | 0 | 0 | 76 | 0 | 9 | 7 | 92 | -125 | -33 |
| 2012-2013 | 0 | 0 | 0 | 62 | 0 | 9 | 6 | 77 | -116 | -39 |
| 2013-2014 | 0 | -1 | -1 | 100 | 0 | 10 | 6 | 116 | -98 | 18 |
| Average | 0 | 0 | 0 | 78 | 0 | 8 | 7 | 94 | -117 | -23 |



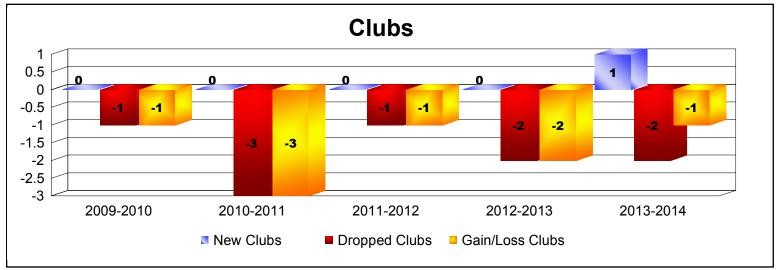


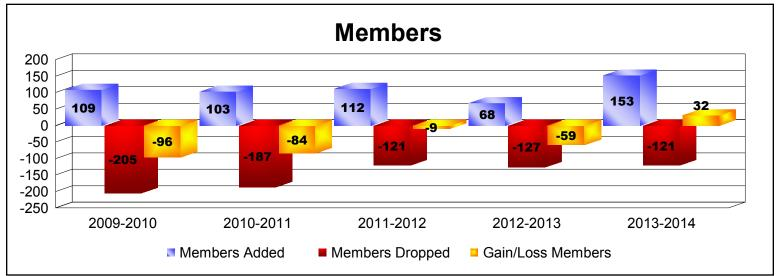


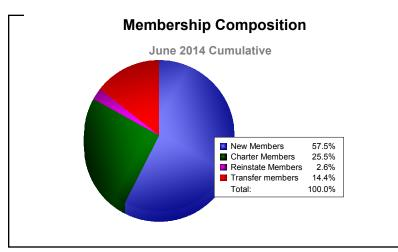


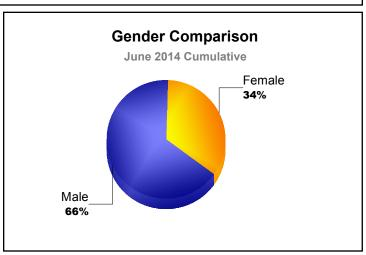
MBR0065 Page 1 of 2 9/2/2014 12:28:40PM

| Year | New Clubs | Dropped Clubs | Gain/ Loss Clubs | New Members | Charter Members | Reinstate Members | Transfer Members | Total Member Added | Total Members Dropped | Gain/ Loss Members |
|-----------|--------------|------------------|------------------------|----------------|--------------------|----------------------|---------------------|--------------------------|-----------------------------|--------------------------|
| 2009-2010 | 0 | -1 | -1 | 86 | 0 | 10 | 13 | 109 | -205 | -96 |
| 2010-2011 | 0 | -3 | -3 | 75 | 0 | 8 | 20 | 103 | -187 | -84 |
| 2011-2012 | 0 | -1 | -1 | 89 | 0 | 12 | 11 | 112 | -121 | -9 |
| 2012-2013 | 0 | -2 | -2 | 61 | 0 | 1 | 6 | 68 | -127 | -59 |
| 2013-2014 | 1 | -2 | -1 | 88 | 39 | 4 | 22 | 153 | -121 | 32 |
| Average | 0 | -2 | -2 | 80 | 8 | 7 | 14 | 109 | -152 | -43 |









MBR0065 Page 2 of 2 9/2/2014 12:28:40PM